

New England (HHS Region 1)

ATTC

Addiction Technology Transfer Center Network Funded by Substance Abuse and Mental Health Services Administration

ADOLESCENT SUBSTANCE USE: AN EVIDENCE UPDATE

Sarah Helseth, PhD Center for Alcohol and Addiction Studies Brown University School of Public Health




DISCLOSURES

The development of these training materials were supported by grant H79 TI080209 (PI: S. Becker) from the Center for Substance Abuse Treatment, Substance Abuse and Mental Health Services Administration, United States Department of Health and Human Services. The views and opinions contained within this document do not necessarily reflect those of the US Department of Health and Human Services, and should not be construed as such.



WHICH OF THE FOLLOWING IS USED MOST BY HIGH SCHOOL STUDENTS?

- A. Alcohol
- B. Cannabis (weed, pot, marijuana)
- C. Cigarettes (tobacco)
- D. Prescription opioids
- E. Club drugs (Ecstasy, Molly, LSD)
- F. E-Cigarettes (nicotine)



CONTRARY TO POPULAR BELIEF, ALCOHOL CONTINUES TO BE THE SUBSTANCE USED MOST OFTEN BY US HIGH SCHOOL STUDENTS



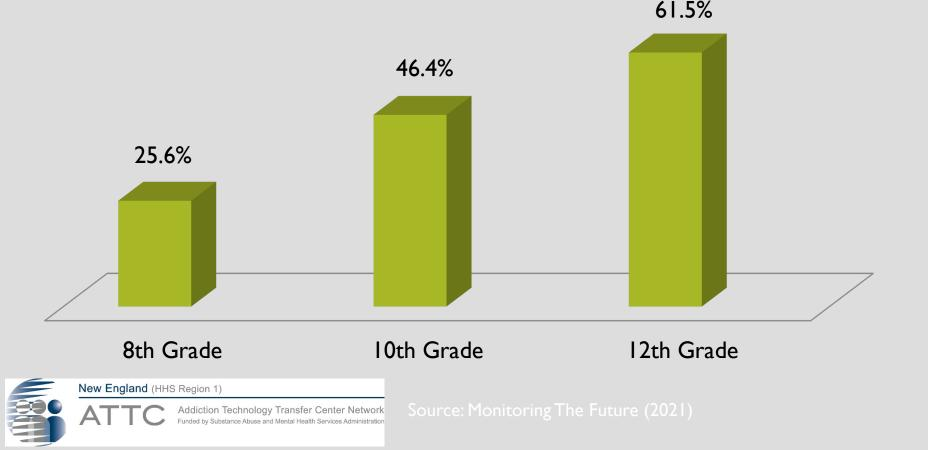
New England (HHS Region 1)

Addiction Technology Transfer Center Network
Funded by Substance Abuse and Mental Health Services Administration

Source: Monitoring The Future (2021)

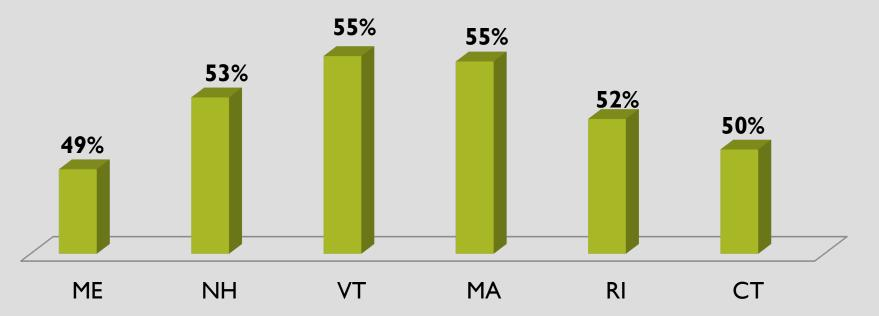
LIFETIME ALCOHOL USE RATES INCREASE 2.5X FROM 8TH TO 12TH GRADE AMONG US STUDENTS

Rates for 2020: Ever Drank Alcohol



LIFETIME ALCOHOL USE RATES OF HIGH SCHOOL STUDENTS ARE RELATIVELY STABLE ACROSS THE SIX NEW ENGLAND STATES

Rates for 2019: Ever Drank





New England (HHS Region 1)

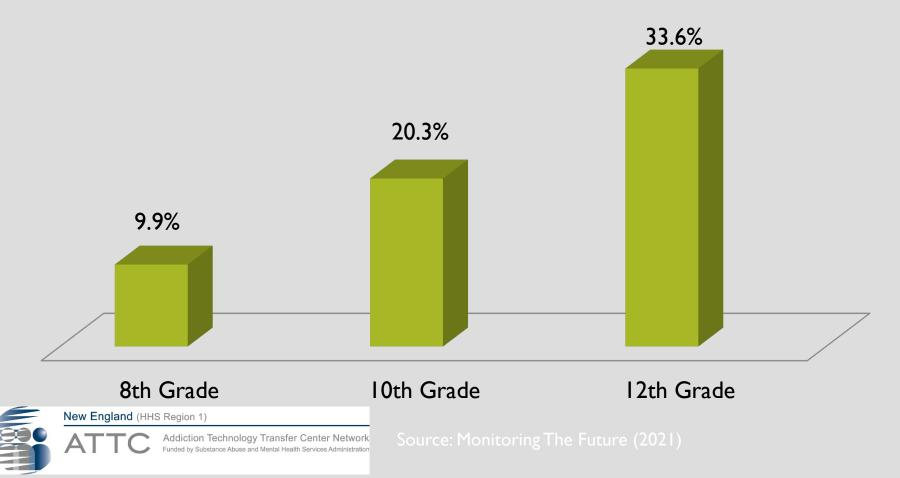
C Addiction Technology Transfer Center Network Funded by Substance Abuse and Mental Health Services Administration

Sources: 2019 Youth Risk Behavior Survey (2020).

tes reflect weighted averages of 9th – 12th graders in each state.

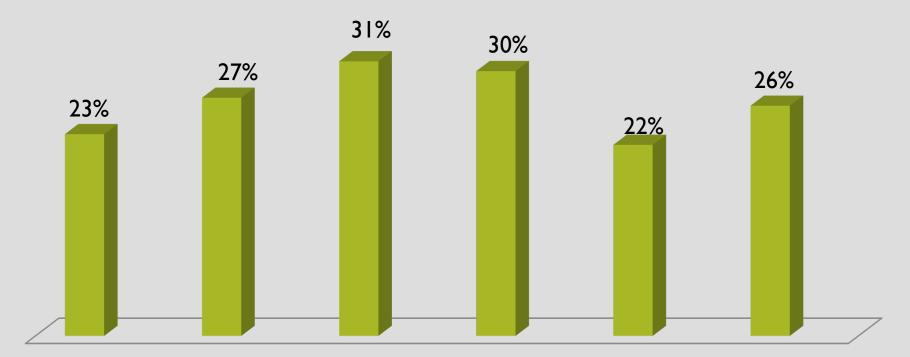
PAST MONTH ALCOHOL USE QUADRUPLES FROM 8TH TO 12TH GRADE AMONG US STUDENTS

Rates for 2020: Past 30 Days Alcohol Use



PAST MONTH ALCOHOL USE OF HIGH SCHOOL STUDENTS VARIES SOMEWHAT ACROSS THE SIX NEW ENGLAND STATES

Rates for 2019: Past 30 Days Alcohol Use





ASSOCIATED RISKS TO ASSESS

- Binge drinking 13.7% of teens, in past month
 - Criteria: ≥ 4 drinks in a row for females; ≥ 5 for males
- DUI In past month, 5.4% drove, 16.7% rode with a driver who had been drinking
- Risky sex 21.2% of teens' most recent sexual experiences occurred while under the influence



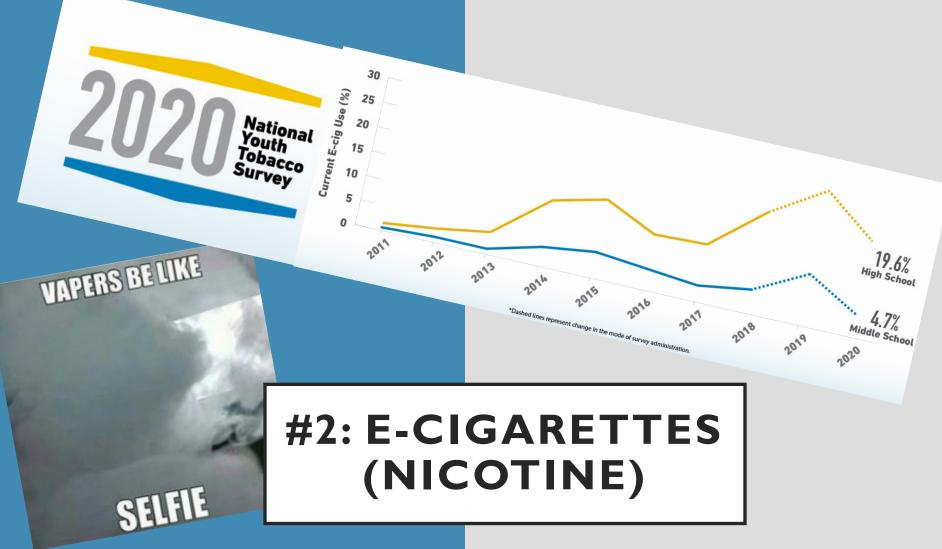
WHICH IS 2ND MOST USED BY HIGH SCHOOL STUDENTS?

A. Alcohol

- B. Cannabis (weed, pot, marijuana)
- C. Cigarettes (tobacco)
- D. Prescription opioids
- E. Club drugs (Ecstasy, Molly, LSD)
- F. E-Cigarettes (nicotine)







(Prior to 2017, cannabis was the 2nd

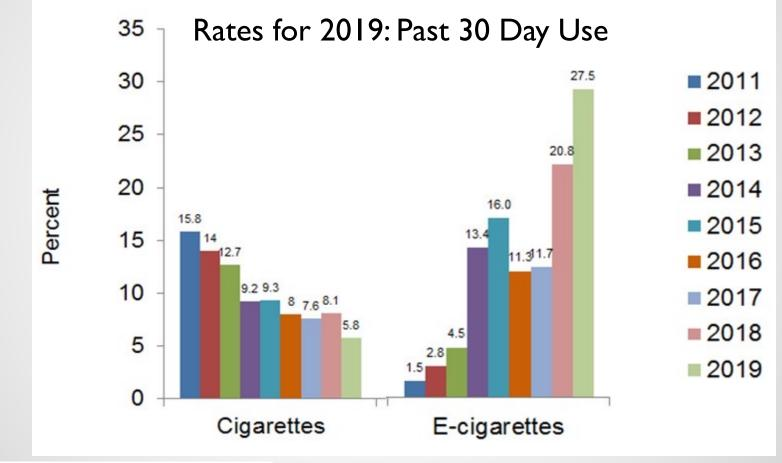
most-used among teens)



New England (HHS Region 1)

Addiction Technology Transfer Center Network Funded by Substance Abuse and Mental Health Services Administration

NICOTINE USE HAS SKYROCKETED IN RECENT YEARS, DUE TO POPULARITY OF E-CIGARETTES



New England (HHS Region 1)

Addiction Technology Transfer Center Network Funded by Substance Abuse and Mental Health Services Administration Source: National Youth Tobacco Survey (2019)

*All nicotine vaporizers can be called e-cigarettes



- Vaping devices, also know as e-cigarettes, heat a liquid into an aerosol that the user inhales.
- Virtually all vaping liquids (e.g., Juul pods) contain nicotine. Users can also vape cannabis or "just" flavor pods, though the latter is less common.
- Vapes include many other chemicals (e.g., formaldehyde, acrolein) that can harm humans and have been linked to cancer.
- There are no current federal regulations about what chemicals can be in vape pods or "e-juice", so there is no way to know exactly what you're inhaling



HOW OLD DO YOU HAVE TO BE TO VAPE?

Retaliers are prohibited from selling vapes or tobacco products to customers under 21. Until recently, the country had a patchwork of age laws. But in December 2019 Congress passed and president Trump signed a federal Tobacco 21 law, which includes e-cigarettes.

★ UNITED STATES OF AMERICA ★

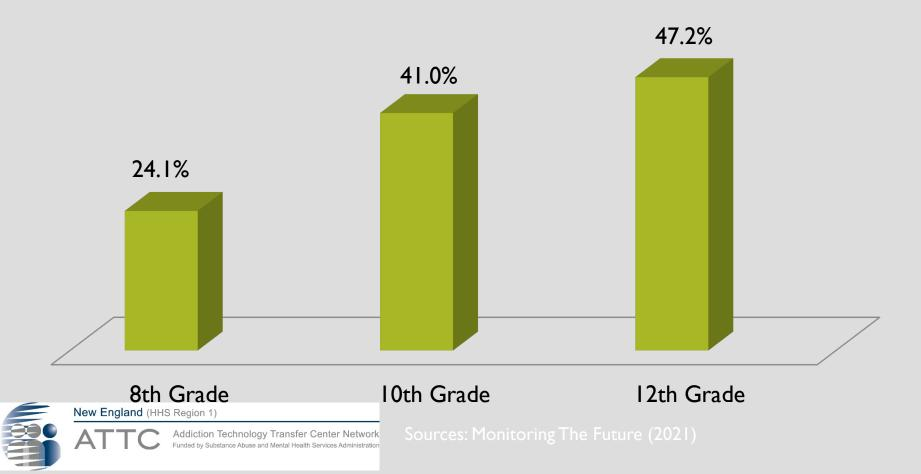


21 YEARS OLD



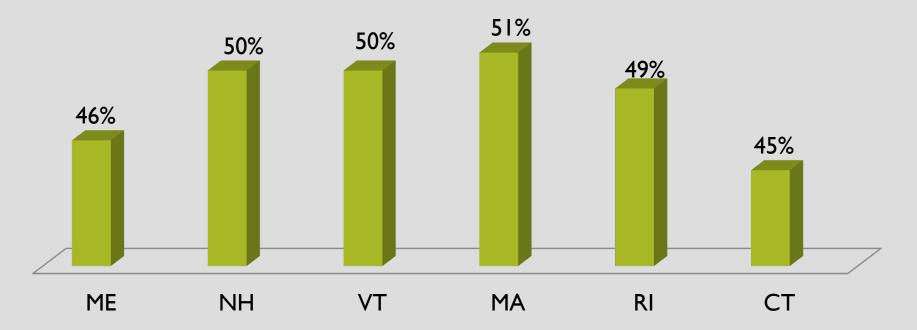
LIFETIME VAPING ABOUT DOUBLES FROM 8TH TO 12TH GRADE AMONG US STUDENTS

Rates for 2020: Ever Vaped



LIFETIME VAPING RATES OF HIGH SCHOOL STUDENTS ARE RELATIVELY STABLE ACROSS SIX NEW ENGLAND STATES

Rates for 2019: Ever Vaped

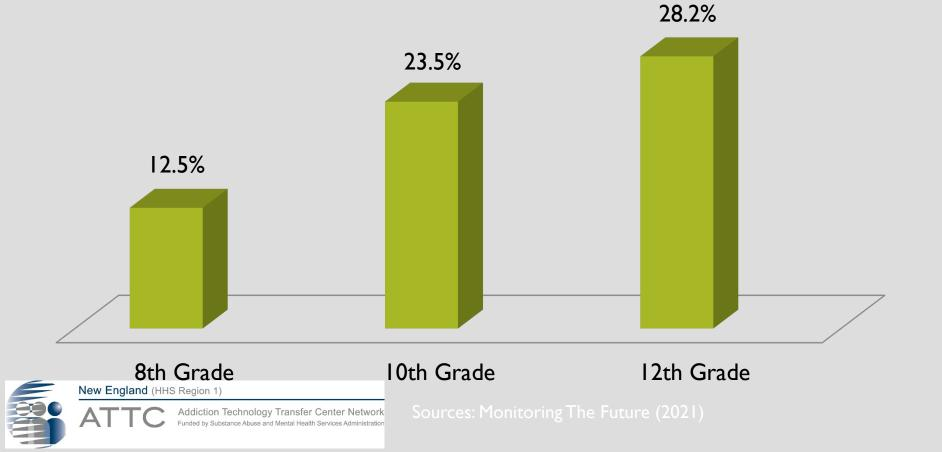


New England (HHS Region 1)

C Addiction Technology Transfer Center Network Funded by Substance Abuse and Mental Health Services Administration Sources: 2019 Youth Risk Behavior Survey (2020) Rates reflect weighted averages of 9th – 12th graders in each state

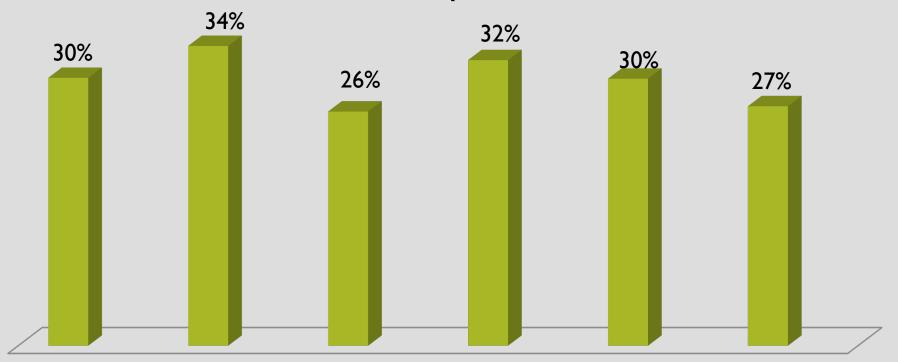
PAST MONTH VAPING MORE THAN DOUBLES FROM 8TH TO 12TH GRADE AMONG US STUDENTS

Rates for 2020: Vaping in Past 30 Days



PAST MONTH VAPING OF HIGH SCHOOL STUDENTS VARIED SOMEWHAT ACROSS SIX NEW ENGLAND STATES

Rates for 2019: Vaped in Past Month





Sources: 2019 Youth Risk Behavior Survey (2020)

RI

CT

MA

FACT OR MYTH?

#I:Vaping devices help cigarette smokers quit



New England (HHS Region 1)

Addiction Technology Transfer Center Network Funded by Substance Abuse and Mental Health Services Administration

IT'S COMPLICATED!

some adult #I:Vaping devices help cigarette smokers quit but have been shown to increase the risk of regular cigarette use in teens.

On its own, vaping can lead to nicotine addiction.



New England (HHS Region 1)

Addiction Technology Transfer Center Network
Funded by Substance Abuse and Mental Health Services Administration

Sources: National Academy of Sciences (2019); Rigotti et al. (2015); Chaffee et al. (2018)

FACT OR MYTH?

#2:Vaping is safer than smoking traditional cigarettes

IT'S COMPLICATED!

less harmful to cigarette smokers

One JUUL pod contains as much nicotine as a pack of cigarettes.

#2:Vaping is safer than smoking traditional cigarettes,

but that doesn't mean vaping is "safe".



More research is needed to clarify the long-term health effects of vaping



New England (HHS Region 1)

Addiction Technology Transfer Center Network Funded by Substance Abuse and Mental Health Services Administration

WHO VAPES WHAT?

	Just Flavoring*	Nicotine	Cannabis
US 8 th Graders	6.8%	10.5%	4.2%
US 10 th Graders	10.4%	23.5%	11.3%
US 12 th Graders	8.4%	28.2%	12.2%

Many popular vaping devices (e.g., Juul) do not offer nicotine-free products.

Teens who vape are exposed to known carcinogenic compounds



WHICH IS 3RD MOST USED BY HIGH SCHOOL STUDENTS?

A. Alcohol

- B. Cannabis (weed, pot, marijuana)
- C. Cigarettes (tobacco)
- D. Prescription opioids
- E. Club drugs (Ecstasy, Molly, LSD)
- F. E-Cigarettes (nicotine)



CORRECT ANSWER:

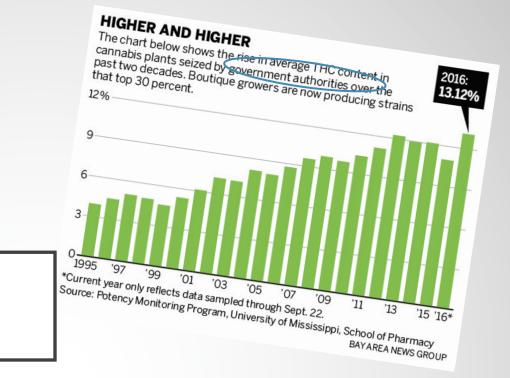


Cannabis



New England (HHS Region 1)

Addiction Technology Transfer Center Network Funded by Substance Abuse and Mental Health Services Administration



WHAT IS CANNABIS?

- Cannabis, also called marijuana, is a green, brown, or gray mixture of dried, shredded leaves, stems, seeds, and flowers of the hemp plant.
- All forms of cannabis are mind-altering (psychoactive). In other words, they change how the brain works.
- They all contain THC (delta-9-tetrahydrocannabinol), the main active chemical in cannabis.
- THC content of cannabis has been increasing since the 1970's.
- Contain more than 400 other chemicals.



HOW MANY US TEENS USE CANNABIS REGULARLY?

A. NoneB. A fewC. About HalfD. Most

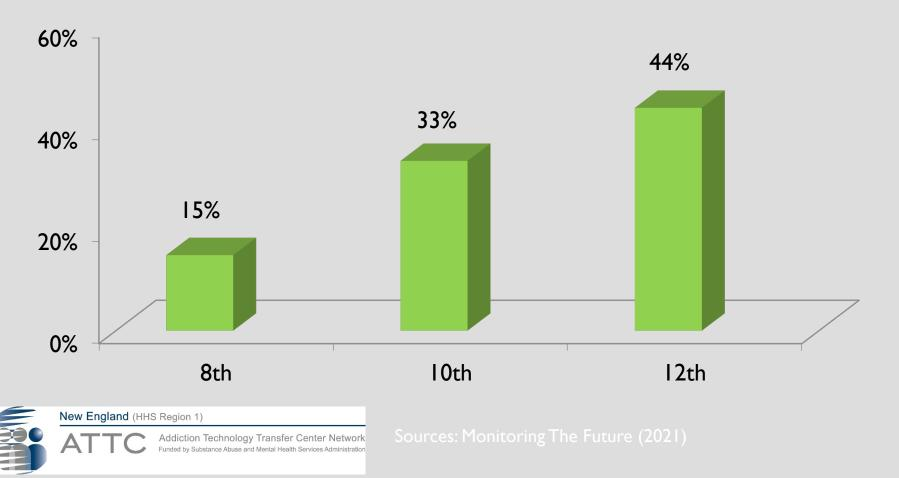




Addiction Technology Transfer Center Network
Funded by Substance Abuse and Mental Health Services Administration

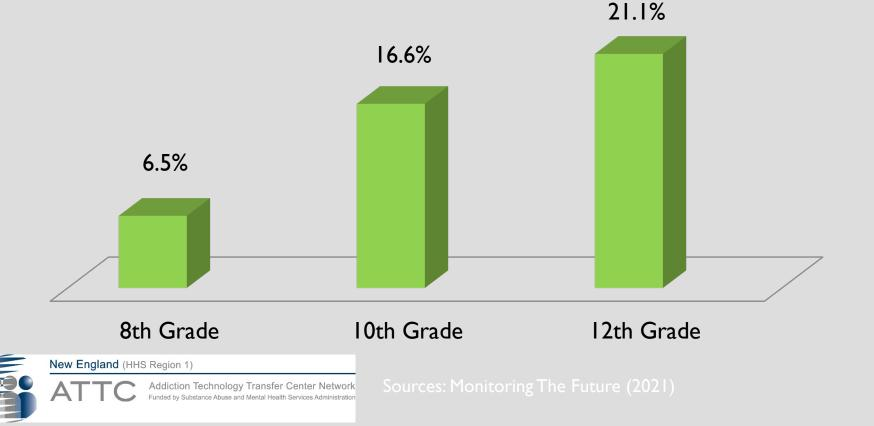
LIFETIME CANNABIS USE TRIPLES FROM 8TH TO 12TH GRADE AMONG US STUDENTS

Rates for 2020: Ever Used Cannabis



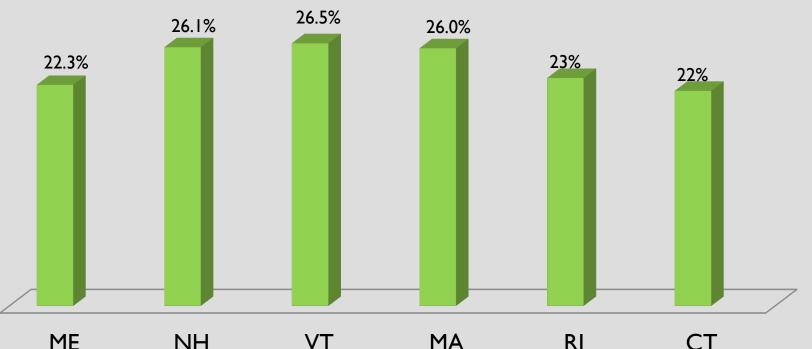
PAST MONTH CANNABIS USE TRIPLES FROM 8TH TO 12TH GRADE AMONG US STUDENTS

Rates for 2020: Used in Past Month



PAST MONTH CANNABIS USE OF **HIGH SCHOOL STUDENTS IS RELATIVELY STABLE ACROSS NEW ENGLAND STATES**

Rates for 2019: Used in Past Month

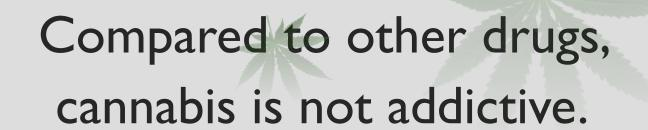


ME



New England (HHS Region 1)

Addiction Technology Transfer Center Network unded by Substance Abuse and Mental Health Services Administration









Fact or

Myth?

Addiction Technology Transfer Center Network
Funded by Substance Abuse and Mental Health Services Administration

CORRECT ANSWER: MYTH

- DSM-V criteria for addiction includes abuse, tolerance, withdrawal and cravings
 - Research shows...
 - Continued use: Teens who use cannabis regularly continue to use it despite experience problems at school, work, and with their families.
 - Tolerance: Teens who begin experimenting with cannabis find that they need to increase their use in order to get the same effects.
 - Withdrawal: People who regularly smoke cannabis have withdrawal symptoms drug cravings, decreased appetite, nervousness, irritability, stomach pain, aggression and anxiety, among others.

Research shows that about 1 in 11, of those who use cannabis at least once will become addicted—or1 in 6 if you start smoking in your teens.





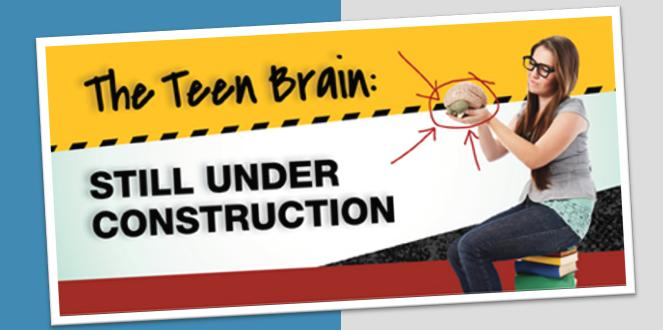


There is no difference in smoking cannabis now, or in waiting until adulthood



New England (HHS Region 1)

Addiction Technology Transfer Center Network Funded by Substance Abuse and Mental Health Services Administration



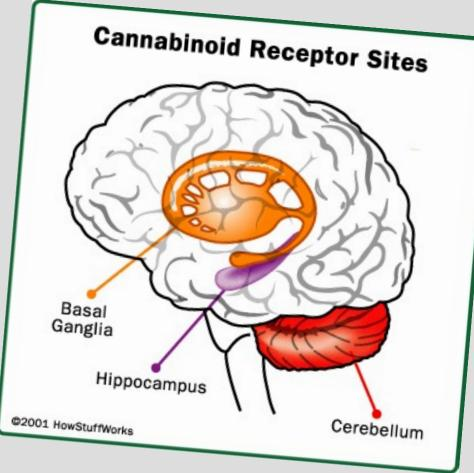
CORRECT ANSWER: MYTH USING SUBSTANCES CAN LEAD TO CHANGES IN AN ADOLESCENT'S DEVELOPING BRAIN.

New England (HHS Region 1)

Addiction Technology Transfer Center Network
Funded by Substance Abuse and Mental Health Services Administration

HOW DOES CANNABIS AFFECT THE BRAIN?

- When smoked, THC quickly passes through the lungs, into the bloodstream, and into various organs, including the brain.
- High concentrations of cannabinoid receptors exist in the parts of the brain that influence pleasure, memory, thought, concentration, sensory and time perception, and coordinated movement.
- Research shows that these parts of the brain are not fully developed until our early 20's.
- Changes caused by drugs on a developing brain are more likely to 'stick' and become hardwired by adulthood.







MYTH OR FACT?

Cannabis does not affect learning, it just makes you really lazy and sleepy.



New England (HHS Region 1)

Addiction Technology Transfer Center Network Funded by Substance Abuse and Mental Health Services Administration

CORRECT ANSWER:



- Recent studies suggest that adolescents who regularly smoke cannabis perform poorer on performance tests of learning, cognitive flexibility, visual scanning, error commission, and working memory.
- The number of lifetime cannabis use episodes is related to overall poorer cognitive functioning.



New England (HHS Region 1)



Pot smoking may leave mark on teen brains





Teenage Marijuana Use May Hurt Future IQ

Reported by Drs. Tiffany Chao and Shari Barnett:

Teenagers lighting joints may end up less bright, according to new research released Monday.

In a study of more than 1,000 adolescents in New Zealand, those who began habitually smoking marijuana before age 18 showed an eight-point drop in IQ between the ages of 13 and 38, a considerable decline.

The average IQ is 100 points. A drop of eight points represents a fall from the 50th percentile to the 29th percentile in terms of intelligence.

The research, published in the Proceedings of the National Academy of Sciences, charted the IQ changes in participants over two decades.

Persistent cannabis users show neuropsychological decline from childhood to midlife

Madeline H. Meier^{a,b,1}, Avshalom Caspi^{a,b,c,d,e}, Antony Ambler^{e,f}, HonaLee Harrington^{b,c,d}, Renate Houts^{b,c,d}, Richard S. E. Keefe^d, Kay McDonald^f, Aimee Ward^f, Richie Poulton^f, and Terrie E. Moffitt^{a,b,c,d,e}

*Duke Transdisciplinary Prevention Research Center, Center for Child and Family Policy, "Department of Psychology and Neuroscience, and 'Institute for Genome Sciences and Policy, Duke University, Durham, NC 27708; "Department of Psychiatry and Behavioral Sciences, Duke University Medical Center, "10; "Social, Genetic, and Developmental Psychiatry, Carter, Institute of Psychiatry, Targi Scollege, London, London SE SBAF, United Kingdom; Utildisciplinary Health and Development Research Unit, Department of Preventive and Social Medicine, School of Medicine, University of 9054, New Zealand

el I. Posner, University of Oregon, Eugene, OR, and approved July 30, 2012 (received for review April 23, 2012)

s show that fewer adolescents believe that regular s harmful to health. Concomitantly, adolescents are abis use at younger ages, and more adolescents are s on a daily basis. The purpose of the present study e association between persistent cannabis use and ogical decline and determine whether decline is among adolescent-onset cannabis users. Participants rs of the Dunedin Study, a prospective study of of 1.037 individuals followed from birth (1972/1973) Cannabis use was ascertained in interviews at ages and 38 y. Neuropsychological testing was conducted before initiation of cannabis use, and again at age pattern of persistent cannabis use had developed. nabis use was associated with neuropsychological y across domains of functioning, even after controlof education. Informants also reported noticing more

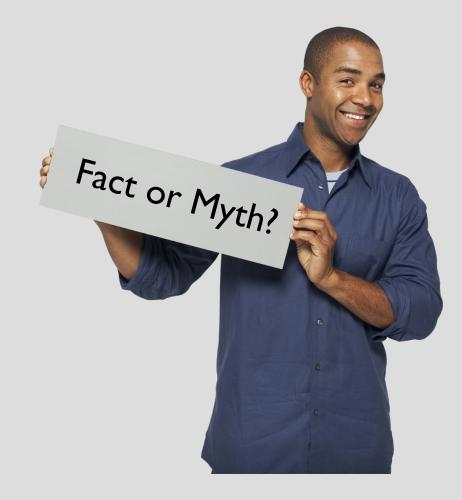
neuropsychological test performance after a period of abstinence from cannabis. There are two commonly cited potential limitations of this approach. One is the absence of data on initial, precannabis-use neuropsychological functioning. It is possible that differences in test performance between cannabis users and controls are attributable to premorbid rather than cannabis-induced deficits (17–20). A second limitation is reliance on retrospectively reported quantity, frequency, duration, and age-of-onset of cannabis use, often inquired about years after initiation of heavy use.

A prospective, longitudinal investigation of the association between cannabis use and neuropsychological impairment could redress these limitations and strengthen the existing evidence base by assessing neuropsychological functioning in a sample of youngsters before the onset of cannabis use, obtaining prospective data on cannabis use as the sample is followed over

- Followed a group of 1,037 individuals from birth (1972/1973) to age 38
- Neuropsychological testing was conducted at age 13, before starting cannabis use, and again at age 38, after a pattern of persistent cannabis use had developed.
- Persistent cannabis use was associated with an 8-point drop in IQ, even after controlling for years of education
- Impairment was greatest among those who started using as adolescents, with more use associated with greater decline in IQ



New England (HHS Region 1)



Cannabis is a natural plant, so it must be less harmful than cigarettes

New England (HHS Region 1)

CORRECT ANSWER: MYTH

- Cannabis is more harmful than cigarettes given that the technique for smoking cannabis generally involves unfiltered smoking, larger puffs, deeper inhalation and longer breath holding.
- 5 joints a day can be as harmful as 20 cigarettes a day.
- Cannabis smoke deposits four times more tar in the lungs and contains 50% 70% more cancer-causing substances than tobacco smoke does.



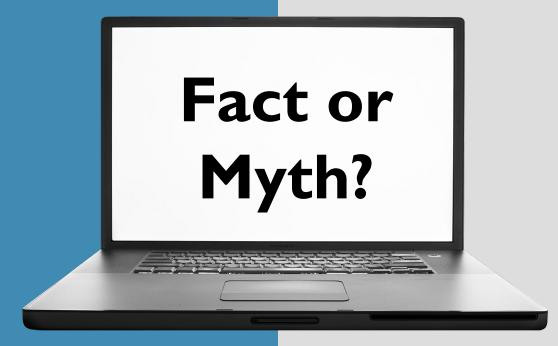
New England (HHS Region 1)



- Currently, cannabis products are not subject to any federal health and safety standards and therefore, may be contaminated with other drugs, pesticides or toxic fungi completely unknown to the user.
- Cannabis contains over 400 chemicals, many of them carcinogenic.



New England (HHS Region 1)



CANNABIS CAN BE USED AS MEDICINE



Δ

CORRECT ANSWER: T'S COMPLICATED

- THC, the primary active chemical in cannabis, can be useful for treating *some* medical problems.
- THC can be used to *treat the nausea* and vomiting that occur with certain cancer treatments and to help AIDS patients eat more to keep up their weight.
- Cannabis as a smoked product has never proven to be medically beneficial.
- Cannabis is only used to decrease discomfort; not to cure an illness.





New England (HHS Region 1)


WHY ISN'T CANNABIS AN FDA APPROVED MEDICINE?

- THC is an FDA-approved medication, the cannabis plant is **NOT**.
- Reasons why the FDA has not approved cannabis include:
 - There haven't been enough studies to show that its benefits outweigh its harms—that is, that it doesn't cause more problems than it treats.
 - 2. Also, because it is a plant, there is no way to know how much or exactly what chemicals a person is getting each time they use it (unlike with a pill or shot).



New England (HHS Region 1)

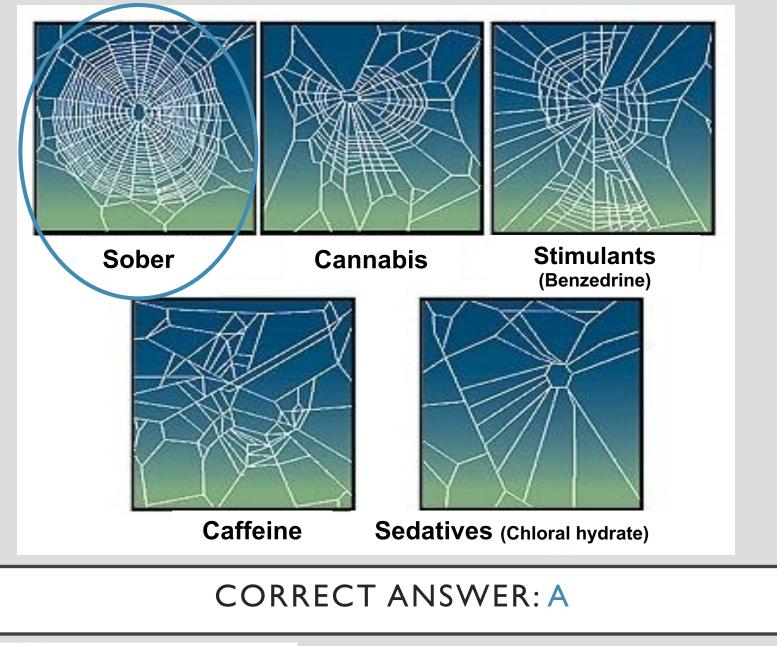




WHICH OF THESE WEBS WAS CONSTRUCTED BY A SPIDER NOT ON DRUGS?



New England (HHS Region 1)



A New

New England (HHS Region 1)

THANK YOU FOR YOUR TIME!

Contact Information:



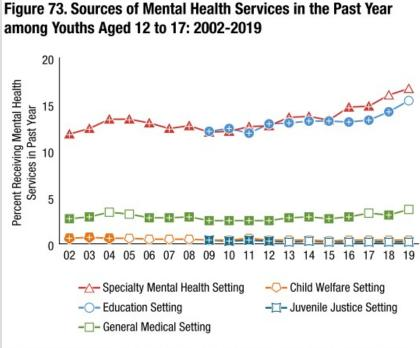
Sarah Helseth, PhD

Assistant Professor & Licensed Clinical Psychologist Subject Matter Expert, New England ATTC

Center for Alcohol and Addiction Studies Brown University School of Public Health <u>sarah_helseth@brown.edu</u>

New England (HHS Region 1)

ATTC



+ Difference between this estimate and the 2019 estimate is statistically significant at the .05 level.

Figure 73 Table. Sources of Mental Health Services in the Past Year among Youths Aged 12 to 17: 2002-2019

Source	02	03	04	05	06	07	80	09	10	11	12	13	14	15	16	17	18	19
Specialty Mental Health Setting	11.8+	12.4+	13.4+	13.4+	13.0+	12.4+	12.7+	12.0+	12.1+	12.6+	12.7+	13.6+	13.7+	13.3+	14.7+	14.8+	16.0	16.7
Education Setting	N/A	12.1+	12.4+	11.9+	12.9+	13.0+	13.2+	13.2+	13.1+	13.3+	14.2+	15.4						
General Medical Setting	2.7+	2.9+	3.4	3.2	2.8+	2.8+	2.9+	2.5+	2.5+	2.5+	2.5+	2.8+	2.9+	2.7+	2.9+	3.3	3.1+	3.7
Child Welfare Setting	0.6+	0.7+	0.6+	0.6	0.5	0.5	0.5	0.4	0.4	0.6	0.4	0.4	0.4	0.3	0.4	0.4	0.4	0.4
Juvenile Justice Setting	N/A	0.4+	0.3+	0.4+	0.3+	0.2	0.3	0.2	0.2	0.2	0.2	0.2						

N/A = not available.

+ Difference between this estimate and the 2019 estimate is statistically significant at the .05 level.



Figure 34 Table. Perceived Great Risk from Substance Use among Youths Aged 12 to 17: 2015-2019

Substance Use	2015	2016	2017	2018	2019
Smoking Marijuana Once or Twice a Week	40.6+	40.0+	37.7+	34.9	34.6
Using Cocaine Once or Twice a Week	80.2+	80.6+	80.1+	79.6	78.7
Using Heroin Once or Twice a Week	82.9	83.4+	84.0+	83.0	82.1
Having 4 or 5 Drinks of Alcohol Nearly Every Day	64.1	65.5+	65.2+	64.4	63.5
Smoking One or More Packs of Cigarettes per Day	68.2+	69.3+	67.2+	65.3	65.0

+ Difference between this estimate and the 2019 estimate is statistically significant at the .05 level.



New England (HHS Region 1)